## **District A 711**

1

0

-1

-2 -3 2

2

-1

-3

2014-2015

0

2018-2019

Year	New Clubs	Dropped Clubs	Gain/ Loss Clubs	New Members	Charter Members	Reinstate Members	Transfer Members	Total Member Added	Total Members Dropped	Gain/ Loss Members
2014-2015	2	-3	-1	160	44	12	16	232	-320	-88
2015-2016	2	-3	-1	168	52	13	8	241	-240	1
2016-2017	2	-2	0	178	53	7	6	244	-257	-13
2017-2018	4	-3	1	202	119	4	11	336	-299	37
2018-2019	1	-1	0	132	48	13	6	199	-260	-61
Average	2	-2	0	168	63	10	9	250	-275	-25
Clubs										
4 3 2							4			

-2

2016-2017

0

Dropped Clubs Gain/Loss Clubs

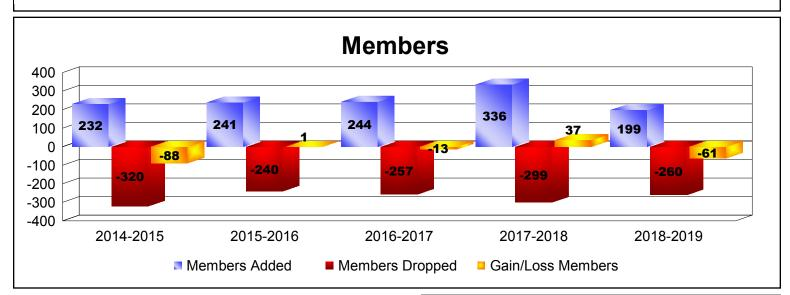
2

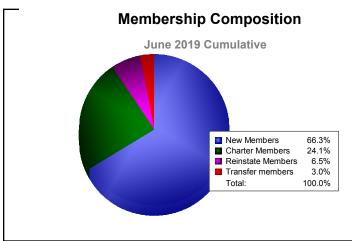
-1

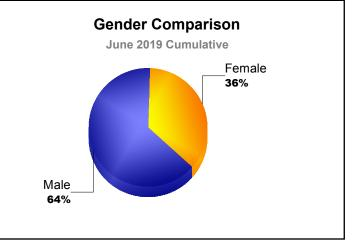
-3

2015-2016

New Clubs







1

1

-3

2017-2018

MBR0065